

The cupboards range consists of several storage units, with 30 mm thick panels, for executive office. Design is original and plain; they are light, with 30 mm thickness, and they have TV stands.

All the cupboard can be combined with *E*-*Wall Boiserie*.

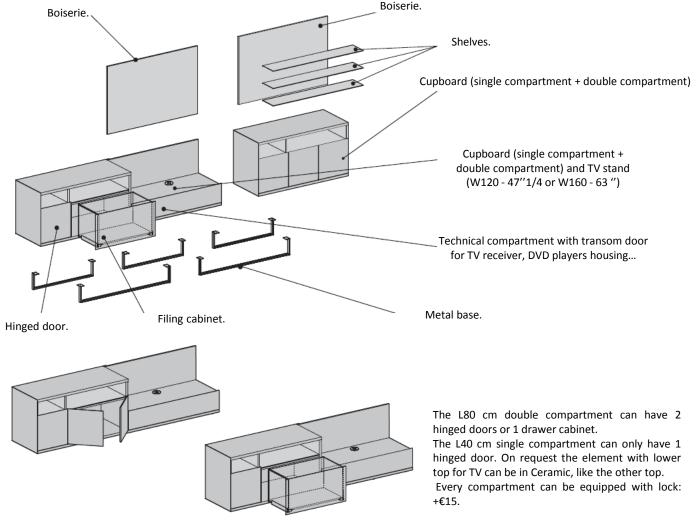
All the elements lay on a base which can be in Luxury metal or Carbon Glace powder coated.



### **TECHNICAL FEATURES**

**Structure and fronts:** the structure is made of wood particles in Sablè Lacquered or Veneer finish.

**Base:** base made of a metal structure in Carbon Glacè or Luxury metal finish.



ESTEL rev. 00\_11/2017\_ The information shown in this document is based on the latest published price lists. The Company reserves the right to modify the products without prior notice. www.estel.com

### FINISHES

### Structure and fronts:

Sable lacquered, available in different sample collection colours.

**Veneer:** Magnolia, Colour White Fir, Nuvola stained Oak, Natural Oak 2016, American Walnut, Eucalyptus, Wengè, Zebrano Brown, Ebano.

### Base:

### Matt Carbon Glacè varnished metal.

**Luxury metal:** Chromed, glossy Nickel Black, matt Bronze, matt Brass, matt Antique Brass, Pewter Quarz, Brunished Cobalt.

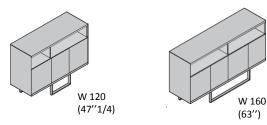
Boiserie and its accessories are available in Sablè lacquered and Veneer finish.

All storage units can be equipped with filing cabinet.

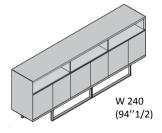


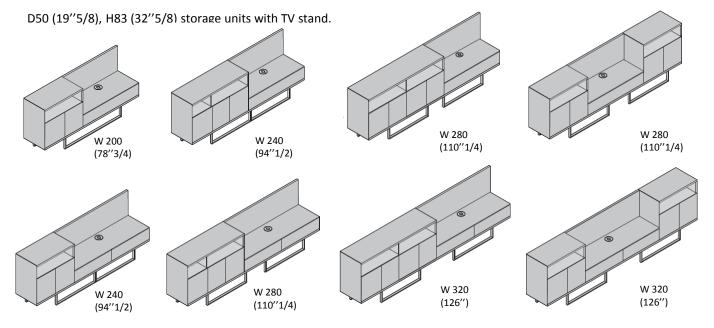
### DIMENSIONS

All D50 (19"5/8), H83 (32"5/8) storage units.

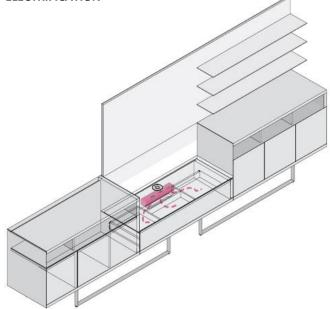


# W 200 (78''3/4)





ELECTRIFICATION



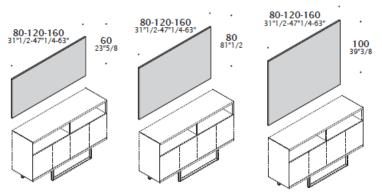


ESTEL rev. 00\_11/2017\_ The information shown in this document is based on the latest published price lists. The Company reserves the right to modify the products without prior notice. www.estel.com



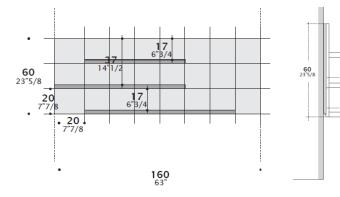
# BOISERIE - E-WALL SYSTEM

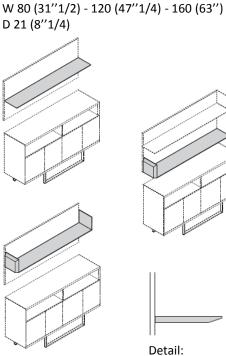
Panels for wall covering.



# Shelves positioning.

Shelves for Boiserie must be placed on the wall covering at least every 20 cm (7''7/8) in height and width. On superior panels, a shelf (with upper closure top function) can be placed also in the upper edge of the panel.



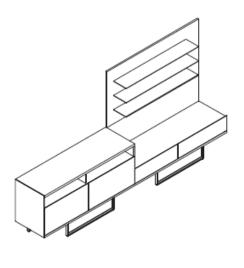


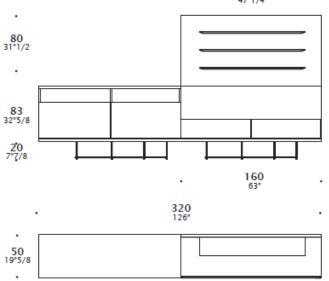
Shelves for Boiserie.

Detail: Top thickness.

·1,8 ·3/4"

## **COMPOSITION EXAMPLES**





120 47\*1/4

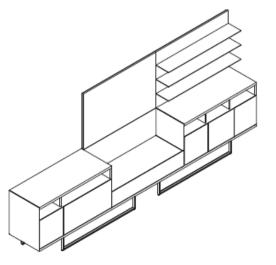
21

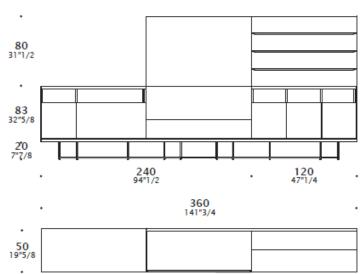
21 8"1/4 Technical data
CREDENZE Design: Estel R&D



120 47"1/4

### **COMPOSITION EXAMPLES**





120 47"1/4

.

•

